

More reliability and support for PostgreSQL 10: Introducing Pgpool-II 3.7

PGConf.ASIA 2017

SRA OSS, Inc Japan Tatsuo Ishii



Who am I?

- Working on OSS activities and businesses
 - OSS activities
 - PostgreSQL committer
 - Pgpool-II developer
 - OSS Businesses
 - Support for OSS including PostgreSQL
 - Developping and selling PowerGres
 - Training for PostgreSQL





Today's agenda

- What is Pgpool-II?
- About Pgpool-II 3.7
- Feature plans



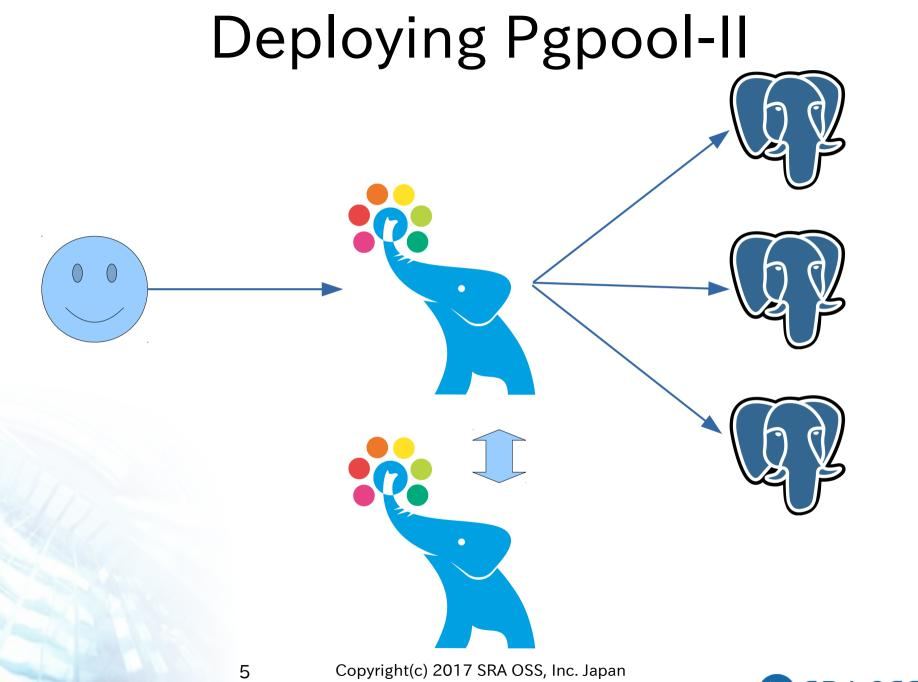
What is Pgpool-II?

- A cluster management tool dedicated to PostgreSQL
 - Support wide range of PostgreSQL versions: from 7.4 to 10
 - Support for PostgreSQL derived products including Amazon Aurora and RedShift
- Employing the same license as PostgreSQL
- Managing multiple PostgreSQL instances as a "cluster"
 - Detaching failed server automatically (automatic fail over)
 - New server or repaired server can be reattached to the cluster after re-syncing it ("on line recovery, fail back)
 - Dispatching queries by recognizing whether they are writing ones or reading ones automatically
 - Dispatching read queries to multiple servers (load balancing)
- Adding features missing in PostgreSQL

4

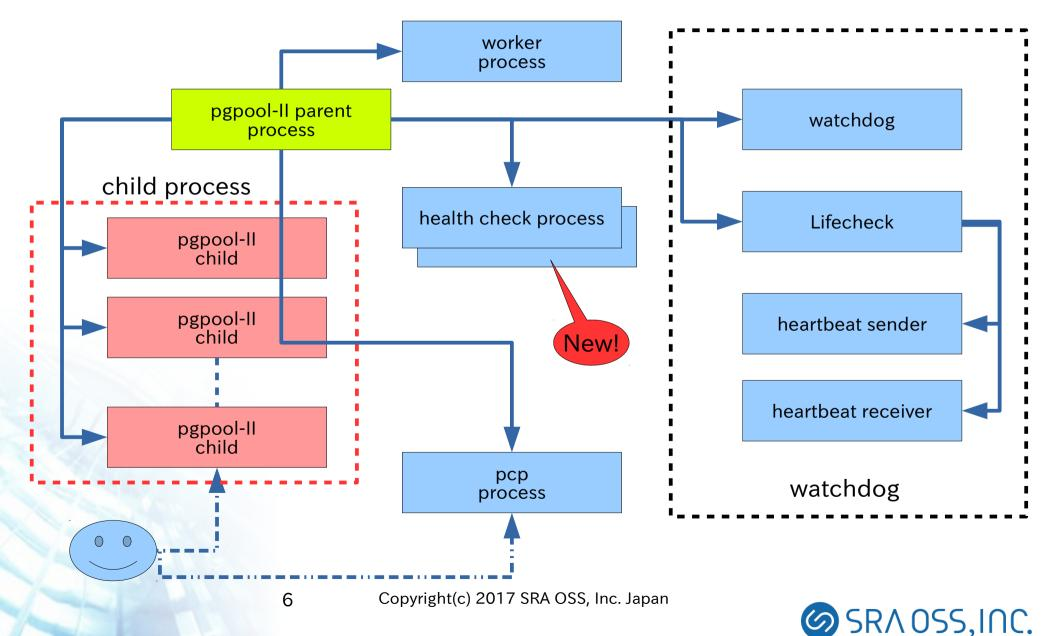
- Connection pooling
- Query cache







Process structure of Pgpool-II



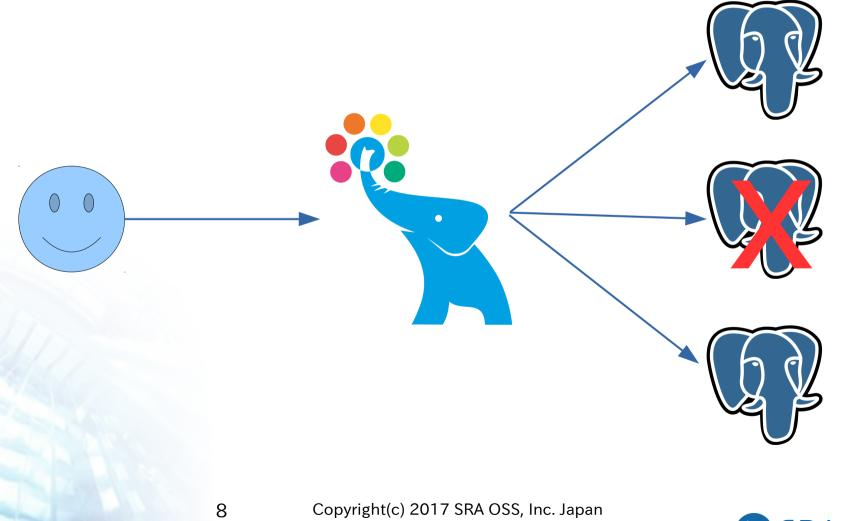
Enhancements in Pgpool-II 3.7: Health check



Copyright(c) 2017 SRA OSS, Inc. Japan



Automatic fail over: **Dealing with PostgreSQL failure**



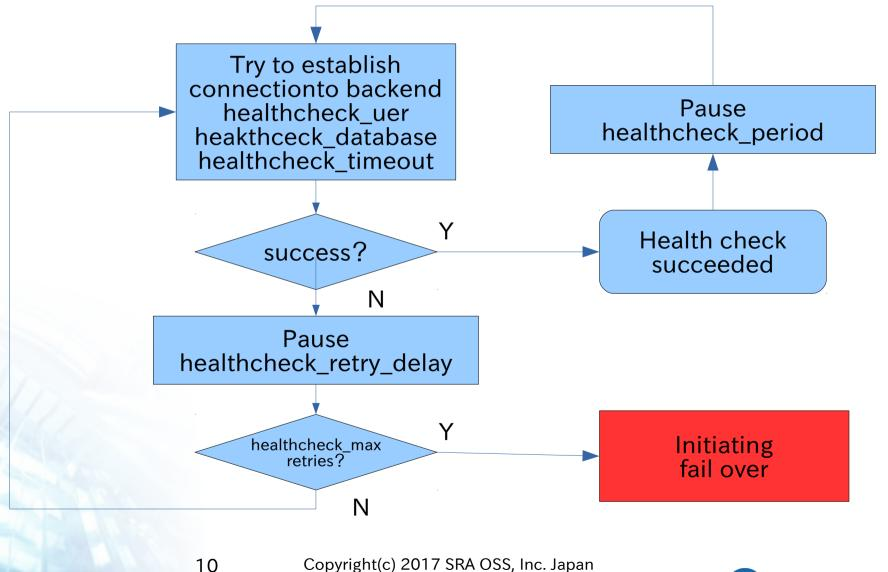


Fail over

- A fail over is triggered by:
 - Health checking
 - Trying to connect to backend. Ok if succeeded
 - Per node health checking process (New in Pgpool-II 3.7)
 - Notice of backend shutdown
 - Checking backend error codes
 - Communication errors with backend
 - Detecting Socket communication failure
 - Does not care if the error is coming communication or actual backend failure
 - Errors detected while establishing connection to backend
 - Socket communication error detection
 - Does not care if the error is coming communication or actual backend failure
 - Forcing fail over using PCP commands



Health checking and parameters

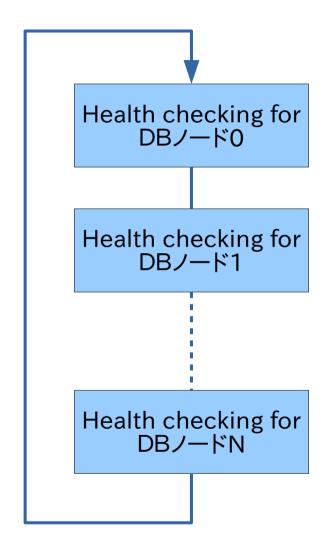




Issue with health checking

- Possible delay of checking due to sequential processing of health checking
- A cycle of health checking could be longer if a failure happens with one of DB nodes
- Pgpool-II main process may be affected by the health checking because it is executed in the same process

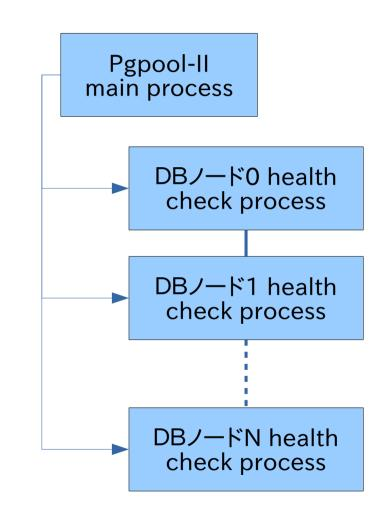
11





Enhanced health checking in Pgpool-II 3.7

- Forking dedicated health check process by Pgpool-II main process
- Pgpool-II main process is not affected by healh checking thus more stable
- No delay in error detection
- Separate health check parameters for each DB node



How to set per DB node health check parameters

- In addition to the previous way, it is possible to add DB node suffix to the parameters. For example, "healthcheck_period0"
- Also the previous way which does not use the node suffix. If there's no per node parameter is specified, then the no node parameter value is used
- Per node health check parameters can be viewed by using "pgpool show health_check"



test=#	pgpool	show	health_	check;	

item	value	description		
health_check_period	10	Time interval in seconds between the health checks.		
health_check_timeout	20	Backend node health check timeout value in seconds.		
health_check_user	t-ishii	User name for PostgreSQL backend health check.		
health_check_password	****	Password for PostgreSQL backend health check database user.		
health_check_database		The database name to be used to perform PostgreSQL backend health check.		
health_check_max_retries	5	The maximum number of times to retry a failed health check before giving up and initiating failover.		
health_check_retry_delay	1	The amount of time in seconds to wait between failed health check retries.		
connect_timeout	1000	Timeout in milliseconds before giving up connecting to backend.		
health_check_period0	0	Time interval in seconds between the health checks.		
health_check_timeout0	20	Backend node health check timeout value in seconds.		
health_check_user0	nobody	User name for PostgreSQL backend health check.		
health_check_password0	****	Password for PostgreSQL backend health check database user.		
health_check_database0		The database name to be used to perform PostgreSQL backend health check.		
health_check_max_retries0	0	The maximum number of times to retry a failed health check before giving up and initiating failover.		
health_check_retry_delay0	1	The amount of time in seconds to wait between failed health check retries.		
connect_timeout0	10000	Timeout in milliseconds before giving up connecting to backend.		
health_check_period1	10	Time interval in seconds between the health checks.		
health_check_timeout1	20	Backend node health check timeout value in seconds.		
health_check_user1	t-ishii	User name for PostgreSQL backend health check.		
health_check_password1	****	Password for PostgreSQL backend health check database user.		
health_check_database1		The database name to be used to perform PostgreSQL backend health check.		
health_check_max_retries1	5	The maximum number of times to retry a failed health check before giving up and initiating failover.		
health_check_retry_delay1	1	The amount of time in seconds to wait between failed health check retries.		
_connect_timeout1	1000	Timeout in milliseconds before giving up connecting to backend.		
(24 rows)				



Enhancements in Pgpool-II 3.7: Watchdog

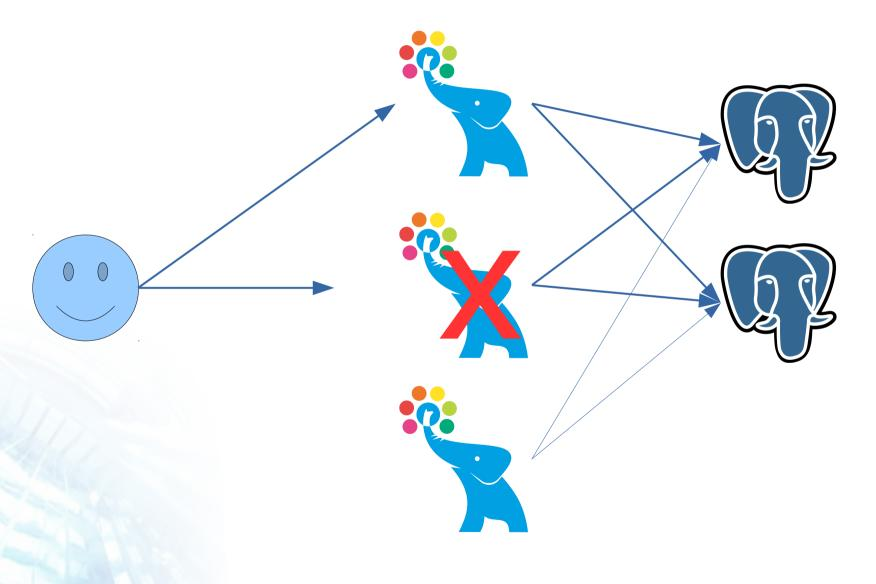


What is Watchdog?

- Watchdog detects Pgpool-II failure
- Avoding Pgpool-II being single point of failure using backup Pgpool-II
- If a Pgpool-II fails, other Pgpool-II inherits the VIP
- If odd number of Pgpool-II (and more than 1) are deployed, it is possible to avoid the split brain syndrome caused by a network splitting



Switching VIP with Watchdog



Copyright(c) 2017 SRA OSS, Inc. Japan



Issue with backend failure detection

- Because Pgpool-II checks the backend failure by attempting to connect to the backend, it is not possible to distinguish whether the backend is really dead or it's just a network problem
- This is not an issue if there's only one Pgpool-II
 - PostgreSQL can not be used anyway regardless the failure
- If there are multiple Pgpool-II instances, and a part of the network fails, then a fail over would be triggered (false positive error)



False positive error detection of PostgreSQL

Two Pgpool-II think that the PostgreSQL is healthy, but the other Pgpool-II thinks the PostgreSQL is down, thus a fail over is triggered.



Quorum consensus fail over

- If quorum exists, each watchdog is requested a vote if a backend failure is reported from a watchdog
- Master watchdog collects the votes and triggers a fail over only if the number of votes exceeds the half of the number of nodes. This could avoid the false positive error detection of PostgreSQL by a partial network failure
- The rejected watchdog marks the backend in "quarantine" state, and detaches the backend locally
 - Note that even if the primary PostgreSQL is in quarantine state, no promotion of a standby will be performed
 - Executing pcp_attach_node on the quarantine backend will be ignored
- It is still possible to force to trigger a fail over manually using pcp_detatch_node which ignores the quarantine state



What does it mean "a quorum exists" anyway?

- If the total number of live watchdog cannot be majority, we can regard it as "there's no quorum". Examples:
 - Number of watchdog nodes = 5 and live nodes is less than or equal to 2
 - Number of watchdog nodes = 3 and live node is less than or equal to 1
- We regard that a quorum exists if there's one or more live watchdog nodes, and the total number of watchdog node is even



New parameters in watchdog (1)

failover_when_quorum_exists

22

- If a quorum exists, trigger a fail over
- If a quorum does not exist, then the backend is in the "quarantine" state and is detached locally
 - Note that even if the primary PostgreSQL is in quarantine state, no promotion of a standby will be performed
 - It is still possible to force to trigger a fail over manually using pcp_detatch_node which ignores the quarantine state
 - Executing pcp_attach_node on the quarantine backend will be ignored
- The default is ON. If OFF, behaves as previous release (executes fail over even if a quorum does not exist)



New parameters in watchdog (2)

- failover_require_consensus
 - Only enabled when failover_when_quorum_exists ON and a quorum exists
 - Trigger a fail over if majority of watchdog node vote
 - The default is ON



New parameters in watchdog (3)

- allow_multiple_failover_requests_from_node
 - If ON, a watchdog node can make multiple votes
 - For exaple, health check detected an error, but a vote did not win. In this case if more errors happen, health check detects it and another vote can be made. So there would be 2 votes
 - Multiple votes could trigger a fail over
 - It is useful if a permanent failure is not found by other watchdog nodes but it is desirable to trigger a fail over
 - Only enabled if failover_when_quorum_exists and failover_require_consensus is ON
 - The default is OFF





Dealing with Amazon Auroa

- What is Amazon Aurora?
 - Official name: "PostgreSQL Compatibility for Amazon" Aurora
 - High write performance (2-3 times faster than RDS), read replicas, automatic fail over
- Pgpool-II supports load balancing of read queries, query cache and connection pooling. Automatic fail over is suppressed because Aurora does it.
- Since in Auora the writer's IP is fixed, new flag "ALWAYS_MASTER" is added to not move primary node
- Detailed instructions how to set up is included in the docs



Dealing with logical replication

- What is logical replication?
 - Newly added in PostgreSQL 10
 - By sending logical transactions from "publisher" to "subscriber", it is possible to replicate particular tables
- Pgpool-II's logical replication mode
 - It is assumed that all publishers are in the "master node"
 - It is assumed that all subscribers are in the "slave node"
 - Send write queries to the master node
 - Read queries will be load balanced
 - It is user's responsibility to replicate tables which are load balanced by Pgpool-II
 - pgpool_setup can handle logical replication (-m l)



PostgreSQL 10 parser imported

 Now it is possible to parse correctly new syntaxes added to PostgreSQL 10 including "CREATE SUBSCRIPTION"



Enhancing pool_hba.conf

In addition to IP address host names can be used

Copyright(c) 2017 SRA OSS, Inc. Japan

 Updated loading process enhances performance

Other enhancements and changes

- Add "role" column to pcp_node_info
 - Print "primary", "standby" etc.
- Now the default value for master_slave_sub_mode is changed to "stream" from "slony"
- "Slony" mode is added to pgpool_setup
- New test suits using "pgproto" added
 - To test extended queries



Feature plans

- Planned in "3.8" or later (my personal wishes are included)
 - Enhance primary node detection
 - Pgpool-II automatically detects primary node but...
 - Once a primary is found, others are regarded as standby
 - This may regard standalone backends or standbys following other primary as standby
 - More strict test is necessary (checking primary node connected from those standbys for example)
 - Enhance load balancing

30

- Allow to specify in finer granularity
- Plug-ins?
- Comments, requests and suggestions are welcome!



Reference URL

- PostgreSQL
 - http://www.postgresql.org
- Pgpool-II
 - http://pgpool.net
- Pgproto
 - https://github.com/tatsuo-ishii/pgproto



Thank you!



